
# RALEDPAVEMENT® RABF-160



High Load Pavement Lights



# RALEDPAVEMENT® RABF-160

### **RALED**PAVEMENT ® HIGH LOAD PAVEMENT LIGHTS

The most durable recessed ground luminaries at the market with more than 40t overdrive load capacity, available in aluminium or stainless steel unibody design. Even this type of our portfolio is equipped with our outstanding reflector technology and provides very uniform floor illumination results, even in full colour or single colour versions for warning applications. With a external power supply the fixture can be easily maintained.


### **TYPICAL APPLICATIONS:**

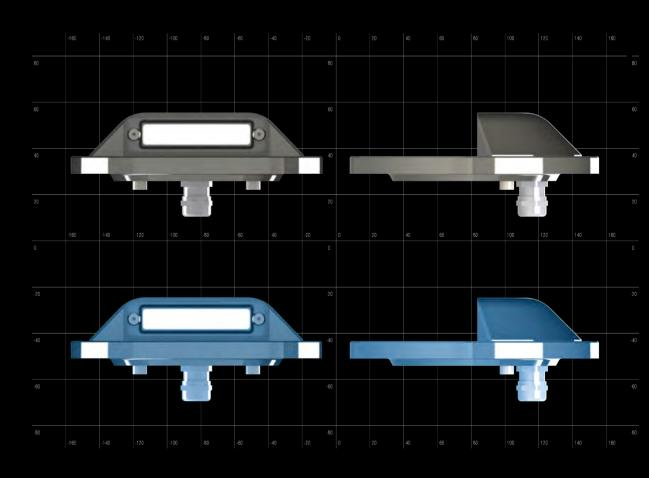
Mainly this kind of luminaries are used as illumination of road walkways, pavements or park areas. Very often this way of light distribution is taking place at historical building entrance and internal road illumination. invisible plant illumination at park areas is also one of the more or less not indestructible light fixture.

### **UNIQUE FEATURES:**

- ✓ ultra high over drive load
- ✓ high performance
- ✓ full metal unibody design
- ✓ full colour
- ✓ high efficient

"the most durable light source"





### External power supply at IP 65 box:





Dimensions:

# MIN HLG-40H-12



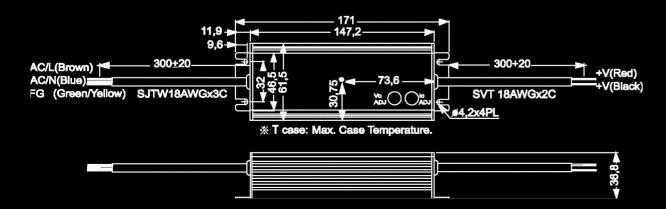
### COB configuration:





Power supply information (external):

40.000 kg drive over load



Туре:	RABF				
System power (WW/NW/CW):	up to 15W				
System power (RGBW):	single colour max. 12W				
	total colour mix max. 14W				
Operating voltage:	90-308VAC				
Operating frequency:	47 - 63 Hz				
Harmonic distortion:	THD < 20%				
Operating temperature:	- 25 up to + 60°C				
Operating humidity:	10%< φ<90%				
Beam angle:	120° x 30°				
Colour temperature (CCT):	CW / NW / WW / RGBW / R/ G/ B/ A				
Special colours (Dual colour COB):	WW, or NW, or CW with RGB , A				
Colour rendering (CRI):	> CRI 80				
Efficacy (WW/NW/CW)	82 Lm/ W				
Efficacy (RGBW)	R=89/G=104/B=54/W=112 Lm/W				
Wavelength (RGB):	R=610 / G=520 / B=470 nm				
Appearance:	AL anodised, RAL coated, V4A				
Protection degree / class:	up to IP65 / I or II				
Life span:	more than 80.000 hours				
Control system:	DMX / DALI / 1-10V / custom				
Power supply type:	HLG40				
Weight:	3,7 kg				
130/ PO r2m EL RHI & RoHS Copyright all rights reserved					



# RALEDPAVEMENT® RABF-160

Sample order code:

## RABF-160-12030-WW-2700K-15W-IP65-DS

Model Code:	Beam Angle	СОВ	ССТ	RABF (AL)	RABF (V4A)	Protection Degree	Options
RABF-160	- 120 x 30°	WW	1800K	15W		IP 65	Diffuser Satin (-DS)
		WW	2700K		15W		
		WW	3000K				
		NW	3500K				
		NW	4000K				Plug connection (+PC)
		CW	5000K				
		CW	6000K				
		RGB/WW	3000K	14W/12W in single	14W/12W in single		
		RGB/ NW	4000K	colour	colour		
		R		15W	15W		Special RAL Coating (RALxxxx)
		G					
		В					
		WW/ CW	2500K/7000K	15W	15W		<b>\$</b>
		G/ WW	2700K				
		A/ WW	2700K				Special Eloxal Coating (ELOxxxx)
		A/ NW	4000K				
		A/ UV					
		R/ CW	6500K				



Standard RAL colours at AL or V4A body:

- RAL9016 (White)/ RAL9004 (Black)
- RAL7016 (Anthracite)
- ELO E6EV1 (Silver)
- special coatings on request

